

Using a large photo on the front cover is an attractive design element. The drop caps also make this design unique. The size of the photo can be changed if necessary if more room is need for text.

Back




Grest American Co. attraction of a contraction of a cont	СССТАЗБЕВ и проведание и пров
<ul> <li>b q sid to site to p is to a sub to y q a point of the bar of the top store (b a sub top q a point of the po</li></ul>	<ul> <li>спринальные начальные начальные</li></ul>
Lan, mala, Ord J. Ballshar D. Boyne p. Did. And Served 6. seperend D. Gerger Size for several several several for the several	
ເລື່ອງເຊິ່ງ ຄະນະຄະດາຍ ເພື່ອງເຮົາເພື່ອງເພ ເປັນຍີ່ມເປັນຍີງເພື່ອງເພື	

The masthead in this design includes a place for a photo or graphic. The box should be deleted if you use a graphic so that the graphic is out in the open. The grey areas on the back can also be printed as a solid second color.

Back






This simple design includes graphics placed in the background. These can be printed as shown in grey, but would look better if printed as a solid in a second color. If you have illustrations that you want to use, they can also be shaded and placed behind the text.

Back






To show the impact of adding graphics to a layout, a graphic of a skier is used not only in the headline, but also inside the actual layout. the small icon of this skier looks great at the bottom of the page and can be used as part of a page numbering system.

Back






Space has been left on the left side of the headline in this design for an illustration of a sailboat, ships wheel or some other graphic that pertains to sailing. This design can be easily modified to fit any needs though.

Back



## **Newsletter A-15**




Actual Size: 8.5" x 11"

This design uses text that is aligned on both sides of the column, referred to as justified. Any of the designs included in this package can be changed so that the text aligns the way that you prefer.

Back






If you want to add a twist to next months newsletter, use this design which includes a 5 column layout on the back cover. Though most companies use the same design each month, this catalog has made it easy for you to alter your design more often.

Back






Although this design has been set up as a diving issue, it can be altered to fit any design need. This traditional three column design is easy to update and add on to by selecting other designs from other templates in this catalog.

Back






Mixing column widths on a page is an attractive way to break up a design. In the left column on the front page, space has been left for a short table of contents. The bottom left corner can be used for a quote of the month.

Back





Graphics and photos can make a newsletter stand out; even more than an additional color. This design can easily handle both. If you are lacking ideas for illustrations, look in the Image Express SoftGraphics illustration library.

Back